

SAFE DEBRIS BURNING

Proper Debris Burning Prevents Wildfire

LEARN THE HOW, WHAT AND WHEN OF PREVENTING WILDFIRES FROM ESCAPED DEBRIS BURNING:





DON'T BURN UNLESS
WEATHER CONDITIONS ARE
SUCH THAT BURNING CAN BE
CONSIDERED SAFE.



KEEP A WATER
SUPPLY AND HAND
TOOLS CLOSE TO THE
BURNING SITE.



AVOID WEARING
POLYESTER, NYLON AND
OTHER COMBUSTIBLE
CLOTHING WHILE
BURNING.

KEEP BRUSH PILES SMALL, GRADUALLY ADDING TO THEM.



10^{FT}

CLEAR ALL FLAMMABLE MATERIAL AND VEGETATION WITHIN 10-FEET OF THE OUTER EDGE OF PILE.





NO HOUSEHOLD TRASH, GARBAGE, OR BUILDING MATERIALS CAN BE BURNED OUTDOORS.



DRY, NATURAL VEGETATION, CAN BE BURNED OUTDOORS IN OPEN PILES, UNLESS PROHIBITED BY LOCAL ORDINANCES.





DON'T BURN IF IT IS WINDY AND THE SURROUNDING VEGETATION IS VERY DRY.

PERMITS

BURNING CAN ONLY BE DONE AFTER OBTAINING REQUIRED PERMITS BY CONTACTING YOUR LOCAL FORESTRY COMMISSION OFFICE, 1-877-OK2BURN OR GATREES.ORG.



FOR MORE INFORMATION VISIT:

GATREES.ORG 1-800-GA TREES #PREVENTWILDFIREGA







GET READY, GET SET, GO!

Wildfire Is Coming. Are You Ready?

GET PREPARED FOR WILDFIRE BEFORE IT STRIKES BY FOLLOWING THE READY, SET GO! GUIDE:

BEING READY



CREATE DEFENSIBLE SPACE: 100-FEET OF DEFENSIBLE SPACE IS REQUIRED AROUND YOUR HOME. LEARN HOW TO MAINTAIN THE TWO ZONES OF DEFENSIBLE SPACE NEEDED.



HARDEN YOUR HOME: FLYING EMBERS CAN DESTROY HOMES UP TO A MILE FROM WILDLAND AREAS. LEARN HOW TO PROTECT AND HARDEN YOUR HOME FROM A WILDFIRE THREAT.

GETTING SET



PREPARE YOUR HOME AND FAMILY FOR THE POSSIBILITY OF HAVING TO EVACUATE. 1. WHAT

2. HOW

3. WHO

4. WHEN

CREATE A
WILDFIRE ACTION
PLAN.



ASSEMBLE AN EMERGENCY SUPPLY KIT.



FILL OUT A FAMILY COMMUNICATION PLAN.

BEING READY TO GO

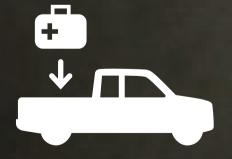


PRE-EVACUATION STEPS: PREPARE BOTH THE INSIDE AND OUTSIDE OF YOUR HOUSE FOR EVACUATION. GET THE CHECKLISTS.

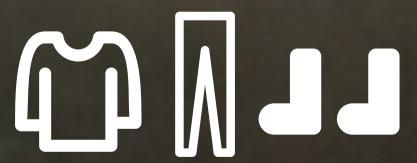


REVIEW YOUR EVACUATION PLAN CHECKLIST. GO!

EVACUATION STEPS: WHEN IMMEDIATE EVACUATION IS NECESSARY, GET READY TO GO!



ENSURE YOUR
EMERGENCY SUPPLY KIT
IS IN YOUR VEHICLE.



COVER-UP TO PROTECT AGAINST HEAT AND FLYING EMBERS. WEAR LONG PANTS, LONG SLEEVE SHIRT, HEAVY SHOES/BOOTS, CAP, DRY BANDANNA TO COVER FACE, GOGGLES OR GLASSES. 100% COTTON IS PREFERABLE.



LOCATE YOUR PETS AND TAKE THEM WITH YOU.



FOR MORE INFORMATION VISIT:

GATREES.ORG
1-800-GA TREES
#PREVENTWILDFIREGA







PRACTICING VEHICLE SAFETY


Proper Vehicle Use to Prevent Wildfire

MOTORISTS ARE RESPONSIBLE FOR MANY OF THE WILDFIRES SPARKED ALONG OUR ROADWAYS.

NEARLY ALL THESE FIRE STARTS COULD BE PREVENTED BY FOLLOWING THESE SAFETY RULES:



PRACTICE SAFE TOWING.
DRAGGING CHAINS THROW
SPARKS. USE APPROPRIATE
SAFETY PINS AND HITCH
BALL TO SECURE CHAINS.



NO DRAGGING PARTS

MAKE SURE YOUR
VEHICLE IS PROPERLY
MAINTAINED, WITH
NOTHING DRAGGING
ON THE GROUND.







MAINTAIN PROPER TIRE PRESSURE. DRIVING ON EXPOSED WHEEL RIMS WILL THROW SPARKS.




CARRY A FIRE EXTINGUISHER IN YOUR VEHICLE AND LEARN HOW TO USE IT.



DON'T DRIVE YOUR VEHICLE ONTO DRY GRASS OR BRUSH. HOT EXHAUST PIPES AND MUFFLERS CAN START FIRES THAT YOU WON'T EVEN SEE - UNTIL IT'S TOO LATE!



BRAKES WORN TOO THIN
MAY CAUSE METAL TO METAL
CONTACT, WHICH CAN CAUSE
A SPARK.





FOR MORE INFORMATION VISIT:

GATREES.ORG 1-800-GA TREES #PREVENTWILDFIREGA







AMPFIRE

Campfire Safety to Prevent Wildfire

LEARN HOW TO BUILD AN OPEN CAMPFIRE, MAINTAIN IT DURING THE BURN TIME AND HOW TO EXTINGUISH AN OPEN CAMPFIRE WHEN FINISHED:



TO BUILD A **CAMPIFRE**



SELECT A LEVEL, OPEN LOCATION AWAY FROM **HEAVY FUELS SUCH AS** LOGS, BRUSH OR DECAYING LEAVES AND NEEDLES.

CLEAR AN AREA AT LEAST 5 FEET FROM FIRE'S EDGE.



SCRAPE AWAY GRASS, LEAVES OR NEEDLES DOWN TO THE MINERAL SOIL.



CUT WOOD IN SHORT LENGTHS, PILE WITHIN CLEARED AREA AND LIGHT THE FIRE.



SCOOP A DEPRESSION IN THE CENTER OF THE CLEARED AREA IN WHICH TO BUILD THE FIRE AND PUT A RING OF **ROCKS AROUND IT.**



THE FIRE SHOULD BE **BUILT NO LARGER** THAN NECESSARY FOR COOKING OR PERSONAL WARMTH.



YOUR FIRE MUST NEVER BE LEFT UNATTENDED AND THE FIRE MUST BE EXTINGUISHED COMPLETELY BEFORE LEAVING.



THE FIRE IS BURNING



KEEP A SHOVEL AND **BUCKET OF WATER** NEARBY AT ALL TIMES.



WHILE THE FIRE IS BURNING, BE SURE THERE IS A RESPONSIBLE **PERSON IN ATTENDANCE** OF THE FIRE AT ALL TIMES.



NEVER LEAVE CHILDREN AROUND A FIRE UNATTENDED.



COMPLETELY **EXTINGUISH CAMPFIRE**



USE THE "DROWN, STIR AND FEEL" METHOD: DROWN THE FIRE WITH WATER, THEN STIR AROUND THE FIRE AREA WITH YOUR SHOVEL TO WET ANY REMAINING EMBERS AND ASH.



FEEL THE AREA WITH THE BACK OF YOUR HAND TO ENSURE NOTHING IS STILL SMOLDERING.



TURN WOOD AND **COALS OVER AND WET** ALL SIDES.





MOVE SOME DIRT ONTO THE FIRE SITE AND MIX THOROUGHLY TO FULLY SMOTHER IT.



FOR MORE INFORMATION VISIT:

GATREES.ORG 1-800-GA TREES #PREVENTWILDFIREGA



GEORGIA FORESTRY COMMISSION